

The 30 Day Challenge and website's content is not a substitute for direct, personal, professional medical care and diagnosis. None of the diet plans or exercises (including products and services) mentioned at <u>danettemay.com</u>, <u>eatdrinkshrinkplan.com</u>, <u>foreverfitchallenge.com</u>, <u>lose30in30challenge.com</u>, and/or from Mindful Health LLC should be performed or otherwise used without clearance from your physician or health care provider. If you are pregnant or nursing, consult your physician before starting this or any diet or exercise program. The information contained within is not intended to provide specific physical or mental health advice, or any other advice whatsoever, for any individual or company and should not be relied upon in that regard. We are not medical professionals and nothing in the 30 Day Challenge or related websites should be misconstrued to mean otherwise.

#### Full Health Disclaimer

# **3 DAY DETOX**

## **PHASE I GOAL:**

The first 3 days are about specific foods that detox, renew and regenerate cells, and reset the metabolism. Most foods are superfoods that renew cells and build trust within the body, mind, and spirit. These foods are non-inflammatory and will create a hormonal balance; which can be summed up as more unwanted, stubborn body fat gone!

- \* If you are drinking all of your water and tea and still having trouble having a bowel movement, you can take 'Smooth Move Tea'. You can get this at most grocery stores.
- \* Please follow days 1-3 as closely as possible. If you are allergic or simply cannot have an item in the recipe, please refer to your exchange list.

is very important to drink 1 gallon (3.7 L.) of water per day!

Every day for 30 days straight, you will start your day with warm lemon water and cayenne pepper.

Drink 2 cups of dandelion tea each day.



## PHASE I DAY 1

# **UPON WAKING**

# Lemon Water with Cayenne Pepper & Bragg's Apple Cider Vinegar

## Ingredients:

- 1 c. (240 ml) Warm Water
- Juice from ½ of Organic Lemon
- 1 tsp. Apple Cider Vinegar with the "mother" root
- Pinch of Cayenne Pepper

Squeeze ½ fresh lemon in 1 c. (240 ml) warm water with the apple cider vinegar and a pinch of cayenne pepper.



# 1-HOUR LATER

#### **Lemon Green Tea**

#### Ingredients:

- Green Tea (flavor of your choice)
- 1 c.(240 ml) Hot Water
- Juice from ½ of Organic Lemon

Squeeze ½ fresh lemon in 1 c. (240 ml) hot water and steep green tea to taste.

# **BREAKFAST**

## Wake Me Up & Shrink Me Down Smoothie

#### Ingredients:

- ½ c. (120g) Plain Kefir (if you can't get plain Kefir, use plain Greek yogurt or 1 scoop Clean Protein Powder\*)
- ½ c. (120ml) Water
- 1/4 c. (25g) Organic Berries
- 1/4 c. (17g) Organic Spinach or Kale or 1 scoop Spring of Life Greens
- 1 tbsp. Chia Seeds (optional)

Put all together in the blender.

\*For protein powder, I recommend using Spring of Life Protein brand

Between breakfast and lunch drink as much lemon water as you want, but a minimum of 1 cup.



# **1-HOUR LATER**

## **Apple Cider Vinegar Elixir**

## Ingredients:

- 1 c. (240ml) Warm Water
- 1 tsp. Apple Cider Vinegar with the 'mother' root
- Juice from ½ of Organic Lemon (optional)

## **DINNER**

#### Fired Up Metabolism Drink

#### Ingredients:

- ½ c. (120g) Plain Kefir (if you can't get plain Kefir, use plain Greek yogurt or 1 scoop Clean Protein Powder)
- ½ c. (34g) Organic Kale or 1 scoop Spring of Life Greens
- 2 tbsp. Cacao Powder (100% dark chocolate)
- 1 Organic Banana
- ½ Organic Avocado
- 1 c. (240ml) Water
- ½ c.(40g) Ice

Blend all together in blender.

# **BEFORE BED**

## Lemon Water with Cayenne Pepper & Bragg's Apple Cider Vinegar

#### Ingredients:

- 1 c. (240ml) Warm Water
- Juice from ½ of Organic Lemon
- 1 tsp. Apple Cider Vinegar
- Pinch of Cayenne Pepper

Squeeze  $\frac{1}{2}$  fresh lemon in 1 c. (240ml) warm water with the apple cider vinegar and a pinch of cayenne pepper.

## DAY 2



# **UPON WAKING**

# Lemon Water with Cayenne Pepper & Bragg's Apple Cider Vinegar

#### **Ingredients:**

- 1 c. (240 ml) Warm Water
- Juice from ½ of Organic Lemon
- 1 tsp. Apple Cider Vinegar
- Pinch of Cayenne Pepper

Squeeze  $\frac{1}{2}$  fresh lemon in 1 c. (240 ml) warm water with the apple cider vinegar and a pinch of cayenne pepper.

# **BREAKFAST**

# **Refreshing Mint Drink**

# Ingredients:

- 2 c. (480ml) Water
- Juice from 1 of Organic Lemon
- 1 Cucumber
- Juice from 1 of Organic Lime
- 1 tbsp. Fresh Ginger, grated
- 10-15 Leaves Fresh Mint

Blend all together. Enjoy!



Between breakfast and lunch drink as much lemon water as you want, but a minimum of 1 cup.

# LUNCH

#### **Love Smoothie**

## Ingredients:

- ½ Organic Pear
- ½ Organic Avocado
- ½ Organic Cucumber
- ½ Lemon
- Handful of Cilantro
- ½ c. (34g) Organic Kale or 1 scoop Spring of Life Greens
- ½ in. (1.3cm) Organic Ginger
- ½ c. (120ml) Water or Coconut Water
- ½ c.(120g) Plain Greek Yogurt/ Plain Kefir or 4 tbsp.
   Chia Seeds/Hemp Seeds or 1 scoop Clean Protein Powder.

You can add more water or coconut water if you need to thin it out.

Blend all ingredients.



# **DINNER**

#### **Coconut Kale**

#### Ingredients:

- 2 tsp. Coconut Oil or Flaxseed or Extra-Virgin Olive Oil
- 1½ c. (100g) Fresh Organic Kale
- 1 c. (185g) Pre-made Quinoa
- 2-3 tsp. Bragg's Apple Cider Vinegar
- 1/4 tsp. Cumin Powder
- Black Pepper, Sea Salt, and Red Pepper Flakes to taste.

Sauté coconut oil, kale, and quinoa on medium-high heat in skillet until kale starts to wilt. Approximately 5 minutes.

Mix together 2-3 tsp. Bragg's apple cider vinegar, ¼ tsp cumin powder, black pepper, pinch of red pepper flakes, and sea salt.

Drizzle on top:

## BED

## Lemon Water with Cayenne Pepper & Bragg's Appel Cider Vinegar

#### Ingredients:

- 1 c. (240ml) Warm Water
- Juice from ½ of Organic Lemon
- 1 tsp. Apple Cider Vinegar
- Pinch of Cayenne Pepper

Squeeze  $\frac{1}{2}$  fresh lemon in 1 c. (240ml) warm water with the apple cider vinegar and a pinch of cayenne pepper.

# DAY 3

# **UPON WAKING**

# Lemon Water with Cayenne Pepper & Bragg's Apple Cider Vinegar

## Ingredients:

- 1 c. (240 ml) Warm Water
- Juice from ½ of Organic Lemon
- 1 tsp. Apple Cider Vinegar
- Pinch of Cayenne Pepper

Squeeze ½ fresh lemon in 1 c. (240 ml) warm water with the apple cider vinegar and a pinch of cayenne pepper.

# 1-HOUR LATER

#### **Lemon Green Tea**

#### Ingredients:

- Green Tea (flavor of your choice)
- 1 c.(240 ml) Hot Water
- Juice from ½ of Organic Lemon

Squeeze ½ fresh lemon in 1 c. (240 ml) hot water and steep green tea to taste.



# **BREAKFAST**

#### **Green Goddess Smoothie**

## Ingredients:

- ½ c. (34g) Organic Kale Leaves, Chopped or
   1 scoop Spring of Life Greens
- ½ c. (50g) Organic Berries (Frozen or Fresh)
- 1 c. (240ml) Water or Coconut Water
- 1/4 c. (5g) Flat Leaf Parsley, chopped
- ¼ c. (5g) Fresh Mint, chopped
- 2 tbsp. Chia Seeds

Combine all ingredients in blender.



Between breakfast and lunch drink as much lemon water as you want, but a minimum of 1 cup.



# LUNCH

#### **Belly Bliss Meal**

#### Ingredients:

- ½ c. (82.5g) Organic Papaya or Mango
- 1 c. (67g) Organic Kale
- 2 tsp. Coconut Oil
- 1 c. (185g) Pre-made Quinoa
- ½ c. (120ml) Pure canned Coconut Milk (optional). If you don't like coconut milk, use almond milk.

Sauté coconut oil, pre-made quinoa, kale, and coconut milk (if used) together in skillet until kale starts to wilt. Top with fresh papaya or mango. Sprinkle black pepper to taste.

# **DINNER**

#### Sensual Warrior Drink

## Ingredients:

- 1-2 tbsp. Cacao Powder
- 1 Organic Banana
- 2 tbsp. Hemp Seeds (or 1 scoop of chocolate clean protein powder)
- 1 c. (240ml) Water or Coconut Water (can substitute coconut milk for creamier texture)
- 1 tsp. Maca Powder (optional)
- Handful of Ice

Blend all together in blender.



# **BEFORE BED**

## Lemon Water with Cayenne Pepper & Bragg's Appel Cider Vinegar

# Ingredients:

- 1 c. (240ml) Warm Water
- Juice from ½ of Organic Lemon
- 1 tsp. Apple Cider Vinegar
- Pinch of Cayenne Pepper

Squeeze  $\frac{1}{2}$  fresh lemon in 1 c. (240ml) warm water with the apple cider vinegar and a pinch of cayenne pepper.

Days 4 and 5 are meant to transition your body from the detox phase into eating whole foods. Adding gentle, cleansing foods throughout the day, such as detox smoothies will aid your body for this transition.

If you feel you need help having a bowel movement, drink warm water through out the day as well as try "smooth move" tea, found in most grocery stores.

# Days 4-30 Guidelines:

\*You can swap out any meals you want from day 4 through out the rest of the 30 days. You can swap breakfast for breakfast, snack for snack and lunch for lunch, dinner for dinner.

Do what works for you, your schedule and food preference. I encourage you to try new recipes..you will surprise yourself.

\* Drink 3/4-1 gallon ((3.7 l.) of water/day

- \* \*Do not skip your daily meditations. The meditations help with cravings and sticking to your deeper WHY!
- \* \*When referring to 1 scoop of protein powder or greens, understand that all protein powder scoops are different. Please refer to the back of the container for 1 serving size that equals 1 scoop . Also note, not all protein powders bake the same.

For the remainder of the 27 days on this program, I recommend continuing to start your day with the detox drink:

Lemon Water with Cayenne Pepper and Apple Cider Vinegar.

This morning drink is perfect for starting each and every day.



## DAY 4

## **EAT EVERY 2-3 HOURS**

### Lemon Water with Cayenne Pepper & Bragg's Apple Cider Vinegar

# **BREAKFAST**

#### Smoothie with a Side of Oatmeal

#### **SMOOTHIE**

#### Ingredients:

- 2 Stalks of Celery
- ½ Organic Cucumber
- 1/4 c.(17g) Kale or 1 scoop Spring of Life Greens
- Juice from ½ of Organic Lime
- ½ tbsp. Coconut Oil
- ½ c. (120ml) Almond Milk or Water
- ½ c. (82.5g) Organic Pineapple



#### OATMEAL

Prepare:  $\frac{1}{4}$  c.(25g) oatmeal with  $\frac{1}{2}$  c. (120ml) water on stove. Cook for approx. 5 minutes on medium heat. Add  $\frac{1}{8}$ c. (20g) raisins or cut up banana and sprinkle with cinnamon.

## **SNACK**

#### **Power Smoothie**

### Ingredients:

- 1 c. (240ml) Water
- 1 tbsp. Flax Seeds or Chia Seeds (or 1 scoop vanilla Clean Protein Powder)
- ½ c. (50g) Organic Raspberries or any other Berry
- ½ Organic Banana
- 1/4 c. (17g) Organic Spinach or 1 scoop Spring of Life Greens
- 1/2 tbsp. Almond Butter
- · 2 tsp. Fresh Squeezed Lemon Juice

Blend together. Enjoy!



# **LUNCH**

#### **Hummus Beet Wrap**

#### Ingredients:

- 1 tbsp. Hummus
- 16-inch Sprouted Grain Tortilla (Gluten Free)
- ½ c. (75g) Peeled and Grated Organic
  Beet (TIP: Cut beet into 3 or 4 big chunks
  and grate using the grating disk for a
  food processor or large holes of box
  grater.)
- 2 tbsp. Feta (½ oz.) (15g)
- ¼ Packed c. (5g) Arugula, roughly chopped

#### **Hummus Dip Recipe**

1 serving =  $\frac{1}{2}$  cup (125g) (store in fridge for snacking the rest of the week)

### Ingredients:

- 1½ c. (300g) Cooked or canned Chickpeas
- ½ c. (120ml) of the Bean Liquid or Water
- 3 Cloves of Garlic
- ¼ c (62ml) Sesame Tahini (available at -

- health food stores, or in the natural food section of supermarkets)
- 2 tbsp. Extra-Virgin Olive Oil
- Juice from 1 of Organic Lemon
- 1 tsp. Sea Salt
- Pinch of Cayenne Pepper

Instructions: Spread hummus on tortilla, leaving a 1½ inch (4cm) border. Sprinkle evenly with beets, feta, and arugula. To roll up, fold in 2 opposite sides of tortilla and roll, starting with the end closet to you. Slice each wrap in half on the diagonal. Wrap each wrap tightly in foil or parchment paper and refrigerate in an airtight container or zip-top bag. (Make Ahead: May be made up to 1 day in advance.)



# **SNACK**

#### **Vital Nutrients Smoothie:**

## Ingredients:

- ½ c. Organic Papaya (you can use mango or leave out if you can't get it)
- ¼ c. (17g) Organic Kale or 1 scoop Spring of Life Greens

- 1/4 c. (17g) Organic Spinach
- ½ Organic Banana
- ½ Organic Green Apple
- 1/8 tsp. Turmeric Spice

Mix all together in juicer or blender (ice optional). If using a blender, add around  $\frac{1}{2}$  - 1 c. (120 - 240ml) water.

# **DINNER**

### **Turkey Bacon and Bok Choy Salad**

#### Ingredients:

- 1 Organic Carrot, thinly sliced
- 1 Bunch Baby Bok Choy stem cut into thin ½ in.
   long slices and leaves cut into 1 in. pieces.
- 3 oz. (85g) cooked Turkey Bacon
- ½ c. (90g) BPA-free Canned Cannellini (aka White Kidney) or Navy Beans, drained and rinsed.
- 1/4 c. (50g) Organic Grape Tomatoes, halved
- 1 tbsp. Shaved Parmesan Cheese
- 1 tbsp. Chopped Fresh Basil



Vegetarian Option: Leave out the bacon or you can add 1 tbsp. hemp seeds in place of bacon.

### **Dressing:**

- 1 Clove Garlic
- ½ tbsp. Balsamic Vinegar
- ½ tbsp. Extra-Virgin Olive Oil
- 1 tbsp. Chopped Fresh Basil
- 1 tsp. Fresh Lemon Juice
- ¼ tsp. Ground Black Pepper
- 1. In a large steamer basket set over top of a pot of gently simmering water, add carrots and steam for 4 minutes. Add bok choy stem and leaves and steam for 1 minute.
- 2. Meanwhile, mist a nonstick skillet with coconut oil spray and heat on medium-high. Add bacon and cook, turning once, until lightly browned, about 1 minute per side. When cool enough to handle, slice thinly.
- 3. Prepare dressing: In a blender, blend dressing ingredients or whisk and add up to ¼ c (60ml) water until smooth.

# **SNACK**

## 2 hard boiled or scrambled eggs and 3 strawberries.

Vegetarian Option: 1 c. (240g) Plain Greek yogurt with 3 strawberries diced on top.



## DAY 5

# **BREAKFAST**

#### Coconut Quinoa Cereal

#### Ingredients:

- 3/4 tsp. Extra-Virgin Coconut Oil
- 1 tsp. Ground Cinnamon
- 1/4 c.(42.5g) Quinoa, rinsed
- 3/4 c. (180ml) Light Coconut Milk (canned)
- 1 tbsp. Pure Maple Syrup
- 1 tbsp. Shredded Unsweetened Coconut
- 1 tbsp. Chopped Unsalted Almonds
- ¼ c.(50g) Fresh Sliced Organic Strawberries or Figs



- In a medium saucepan on medium, Add cinnamon, stirring constantly, until fragrant, about 1
  minute. Add quinoa and stir until evenly coated. Add coconut milk and cover and bring to a
  boil, then remove lid and reduce to a simmer until milk has been absorbed, (about 12 minutes.)
  Add maple syrup and stir to combine.
- 2. Top with shredded coconut, almonds and strawberries.

# **SNACK**

#### Flush out Fat Smoothie:

#### Ingredients:

- ½ c. (34g) Chopped Organic Kale Leaves or 1 scoop Spring of Life Greens
- ½ c. (82.5g) Frozen or Fresh Organic Mango
- 1 Celery Stalk, chopped
- ½ c. (120ml) Fresh Orange Juice or Coconut Water
- 1/8 c. (5g) Chopped Flat-Leaf Parsley
- 1/8 c. (5g) Chopped Fresh Mint
- Handful Ice (optional, but I love cold smoothies)

#### Blend all together in blender.

# **LUNCH**

Choose between Hummus Beet Wrap or Turkey Bacon Bok Choy Salad (use left over ingredients for either meal)

# **SNACK**

## Flavorful Yogurt

## Ingredients:

- ½ c. (120g) Plain Greek Yogurt
- ¼ c. (25g) Fresh or Frozen Organic Berries
- 1 tbsp. Hemp Seeds or Crushed Raw Nuts, sprinkled over the top

# **DINNER**

## **Energy Boosting Smoothie**

# Ingredients:

- 1 tbsp. Cacoa Powder
- 1 tbsp. Peanut Butter
- 1 Organic Banana
- 4 oz. (113g) Plain Greek Yogurt or 1 scoop Clean Protein Powder
- ¼ c. (17g) Fresh Organic Spinach or Kale or 1 scoop Spring of Life Greens
- Sprinkle as much cinnamon as you like
- Dash of Cayenne Pepper



# **SNACK (OPTIONAL)**

Choose your favorite smoothie from above.

# DAY 6

## **BREAKFAST**

## **Egg Scramble with Oatmeal**

#### Ingredients:

- 3 Eggs, scrambled
- 1/4 c.(17g) Organic Spinach
- 1 tbsp. Chopped Onion or Leek
- Sweet Basil
- \* Oatmeal
- \* fruit of choice
- Place spinach & onion in skillet, cook until wilted, then add eggs. Cook until done and top w/ sweet basil
- 2. -¼ c. (25g) oatmeal (not instant oatmeal) topped w/ ¼ c. (25g) blueberries (or berries of choice) and sprinkle w/ 1 tsp. cinnamon.
- 3. Place ¼ c. (25g) oatmeal w/ 1/ 2 c water. Cook on stove top for approx. 7 minutes. If you like creamier oatmeal, add water to desired consistency, top w/ berries and cinnamon.



## **Veggies and Dip**

## Ingredients:

- ½ c. (120g) Plain Greek Yogurt with Crushed Pepper, Rosemary & Dill
- ½ c. (90g) Sliced Organic Red Peppers or Veggie of choice from veggie list

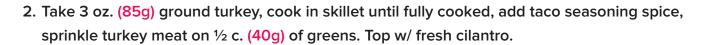


# **LUNCH**

## **Turkey Burger with Warm Fruit**

#### Ingredients:

- 3 oz. (85g) Ground Turkey Burger
- handful of Greens
- Warm Fruit Dessert
- 1. Pre-heat oven to 350 deg.



3. Slice an apple or a pear, sprinkle w/ cinnamon or nutmeg. Place on pan in oven for 15 min. at 350 deg. (175 Cel.)



# **Creamy Avocado and White Bean Wrap**

## **Ingredients:**

- 2 tsp. Apple Cider Vinegar
- 1 tsp. Extra-Virgin Olive Oil
- · Dash of Sea Salt
- 1/2 c. (50g) Shredded Red Cabbage
- 1 Small Organic Carrot, shredded
- 1/8 c. (5g) Chopped Fresh Cilantro
- 1/4 c. (50g) White Beans, rinsed
- 1/2 Ripe Organic Avocado
- 1 tbsp. Minced Red Onion
- 18-10-inch (20-25cm) Sprouted Wheat (Gluten Free) Wraps, or Tortilla(you can also use a green like collard, kale or lettuce leaf to wrap)

Mash together the avocado and white beans with a fork or potato masher. Mix in a separate bowl remaining ingredients. Assemble all of it on the wrap, roll up and cut in half. Enjoy!




# **SNACK**

## Savory Chicken Quinoa

### Ingredients:

- 1/4 c. (42.5g) Quinoa
- 3 oz. (85g) Cooked cubed Chicken
- 1 tbsp. Extra-Virgin Olive Oil
- Top with Desired Spices and Herbs.

Prepare a batch of quinoa as package states. Add in 3 cooked chicken breasts (cubed). Place in refrigerator and take out  $\frac{1}{4}$  to  $\frac{1}{2}$  cup (30 to 65g) for a snack on the go. Drizzle 1 tbsp. of extravirgin olive oil and fresh spices and herbs to your desire.



Vegetarian option: Leave out the chicken and add 3 oz. of cooked artichoke hearts cut or diced.

# **DINNER**

# Lemon-Infused Salmon and Veggies

## Ingredients:

- 3 oz.(85g) Salmon
- ½ c. (90g) Steamed Veggies
- ½ c. (97.5g) Brown Rice
- Juice from ½ of Organic Lemon
- 1 tsp. Extra-Virgin Olive Oil
- Black Pepper, to taste
- 1. Pre-heat oven to 350 deg.
- 2. Take 3 oz. (85g) salmon and place in tin foil. Squeeze  $\frac{1}{2}$  lemon juice on it and top w/black pepper. Secure in tin foil and bake at 350 (175 Cel.) for 30 min.
- 3. Cook brown rice according to package directions. Add any spice you would like. I love curry spice.
- 4. Steam ½ c. (90g) of veggies, top w/ black pepper & 1 tsp. of extra-virgin olive oil

#### Vegetarian Option: (use in place of Salmon)

# **Creamy Avocado and White Bean Wrap**

Makes 2 servings. Eat half and save for lunch or dinner the next day

#### Ingredients:

- · 1 Shallot, sliced
- · 2 Garlic Cloves, sliced
- 1 Pinch Red Pepper Flakes
- 1 Bunch Swiss Chard coarsely chopped without the steam
- 1/3 c. White Wine Vinegar or Regular White Wine
- 2 Slices Ezekiel or Gluten Free Bread
- 1/4 c. (85g) Low-Fat Ricotta Cheese
- 1 tbsp. Extra-Virgin Olive Oil
- 115 oz. can (420g) of Chickpeas, just a bit of the liquid poured out
- · Sea Salt
- Black Pepper

- In a medium skillet over medium heat, sauté the shallot and garlic in the oil until translucent and fragrant, about 2 minutes.
   Stir in the red pepper flakes. Add the chard, stems removed and coarsely chopped, to the skillet, tossing to coat.
- Turn the heat up and add the white wine, bringing it quickly to a boil. Turn the heat down to medium and simmer, stirring occasionally, until the chard is wilted, about 4 minutes.
- 3. Add the chickpeas and most of their liquid to keep the mixture moist. Continue to cook until the chard is tender, another minute or so. Season with sea salt and black pepper to taste.
- To serve as an easy meal, slather each piece of toast with 2 tablespoons of ricotta.
   Top each with a big portion of the chard and chickpea mixture.

# **SNACK**

## **Fruit Delight**

## Ingredients:

- ½ c. (120g) Plain Greek Yogurt topped
   w/ ¼ c.(25g) fruit of choice
- sprinkle w/ cinnamon
- sprinkle w/ 1 tsp. of stevia

Place all ingredients in a bowl.



# DAY 7

# **BREAKFAST**

#### **Turkey Bacon and Hot Cereal**

## Ingredients:

- 2 Slices Turkey Bacon
- ¼ c. (45g) Sliced Organic Cucumber or Veggie of Choice
- ½ c. (50g) Buckwheat Cereal or Oatmeal or Quinoa
- · berries or fruit of choice
- raw walnuts or raw nuts of choice
- Prepare creamy buckwheat/oatmeal/or quinoa according to package directions.
   Top with 1/8 c. (20g) raw walnuts, ¼ c. (25g) berries, 1 tsp. stevia or honey for sweetness (optional).

Vegetarian option: 1 c. Plain Kefir (240g)





# **SNACK**

# **Hardboiled Eggs and Cherry Tomatoes**

# Ingredients:

- 2 Hardboiled Eggs
- Sea Salt
- Black Pepper
- A Pinch of Cayenne Pepper
- 4 Cherry Tomatoes

Place all ingredients together for a tasty snack.

# **LUNCH**

### **Ginger Chicken**

#### Ingredients:

- 1 c. (125g) Chopped, Cooked Chicken Breast
- 1/8 c. (20g) Chopped Organic Red Onion
- 1/4 c. (55g) Celery, chopped
- 1/8 tsp.(5g) Fresh or Dried Ginger
- 1 tsp. Extra-Virgin Olive Oil
- ½ c. (60g) Chopped Red or Green Apple
- 1 tbsp. Fresh Lemon Juice
- 1 c. (68g) Organic Spinach or (75g) Romaine Lettuce



Mix all together and place on a bed of spinach or romaine lettuce.

## **Vegetarian Option:**

#### Meatless Taco Salad

#### **Ingredients:**

- ½ c. (100g) Chickpeas
- 1/2 c. (65g) Raw Walnuts
- ½ tsp. Corriander
- ½ tsp. Chili Powder
- ½ tsp. Garlic Powder or Fresh Garlic
- ½ tsp. Onion Powder
- ½ tsp. Paprika

Pulse all the above ingredients in a food processor. Don't over process. You want it to have a chunky texture.

## **Chili Lime Dressing**

- 1/4 Lime
- Pinch Garlic, Chili, Onion & Parsley
   Powder
- 1 tbsp. Plain Greek Yogurt
- ½ tsp. Corriander

#### Mix all together.

1c.(75g) chopped romaine lettuce. Top with  $\frac{1}{4}$ - $\frac{1}{2}$  c. (65g- 130g) fresh salsa, and then take your chickpea taco meat and put it on top and top with  $\frac{1}{2}$  c.(75g) avocado and chili lime dressing.



# **SNACK**

## **Chocolate Chip Cookie Dough**

## Ingredients:

- ½ Scoop Clean Protein Powder (can substitute for Almond Meal)
- 1 tbsp. Almond or Peanut Butter
- 1 tsp. Vanilla Extract
- ½ tsp. Stevia
- raw nuts or raw cacao nibs

Mix all together for a very yummy treat. Sprinkle with nuts or cacao nibs into the mixture.

# **DINNER**

# Salmon with Rice and Sugar Snap Peas

### Ingredients:

- 3 oz. (85g) Salmon
- ½ c (150g) Pkg. cooked rice
- ½ c. (75g) Organic Sugar Snap Peas
- Cook Salmon or fish of choice in 1 tsp. extra-virgin olive oil and with a dash of sea salt and black pepper for approx. 3 mins. on each side. Then prepare rice as directed on pkg.
- 2. Cook sugar snap peas in same skillet as fish for about 3 minutes.



# Vegetarian Option: (use in place of Fish)

# Lemon Quinoa with Cilantro, Dried Fruit and Almonds

#### **Ingredients:**

- 1 tbsp. Extra-Virgin Olive Oil
- 1 Garlic Clove, minced
- 1/4 tsp. Turmeric Spice
- 1 c. (185g) Pre-Cooked Quinoa
- 1 tsp. Finely Grated Lemon Peel
- 1/8 c. (5g) Fresh Cilantro, chopped
- 1 tbsp. Fresh Lemon Juice
- 1 tbsp. Raisins or Dried Fruit of Choice
- 1 tbsp. Crushed Raw Almonds

Mix all spices and wet ingredients together. Mix in the quinoa. Top with dried fruit and almonds.





# **SNACK**

## **Berry Delight:**

## Ingredients:

- ½ c. (120g) Plain Greek Yogurt
- 1/4 c. (25g) Organic Berries
- 1 tsp. Stevia (optional)

Mix all together for a delicious treat.

Shopping List for Detox Days 1-3			
Cleanse Days 1-3	Need	Have	Buy
Lemon	6+		
Plain Greek Yogurt	1/2 Cup		
Kefir	1 Cup		
Spinach	1 Cup		
Kale	5 Cup		
Chia Seeds opt			
Apple Cider Vinegar			
Cucumber	2		
Pineapple	1/2 Cup		
Honey			
Cacao or unsweetened cocoa			
Banana	2		
Avacado	1		
Lime	2		
Fresh Ginger			
Fresh Mint			
Cilantro			
Pear			
Quinoa (pre made)	2 Cups		
Cumin (spice)			
Fresh Parsley			
Papaya or Mango	1/2 Cup		
Almond or Coconut Milk			
Berries your choice	1 Cup		
Coconut Oil			
Hemp seeds (hearts)			
Maca powder (opt)			
Coconut Water			
Cayenne pepper			
Green Tea			

Kale, spinach, mint , cilantro and fresh fruit can be chopped and frozen for quick use in smoothies so they don't go to waste

# **Shopping List & Exchange List**

#### SHOPPING LIST

"What you put in your mouth is 80% of how you are going to look and feel"

\*This is a broad shopping list and gives you an idea of foods that you can exchange with, order at restaurants or buy at the grocery store.

## **PROTEIN**

- CHICKEN
- TURKEY
- EXTRA LEAN GROUND TURKEY
- LEAN HAMBURGER
- LEAN STEAK
- BEEF FILET
- TILAPIA
- BUFFALO
- TUNA

- EGG WHITES
- WHOLE EGGS
- HADDOCK
- COLD OR ANY WHITE FISH
- SHRIMP
- SCALLOPS
- BISON
- COTTAGE CHEESE LOOK FOR
   ONE WITHOUT A LOT OF FILLERS

- AND ADDED INGREDIENTS
- WHEY PROTEIN POWDER
- EGG WHITE PROTEIN POWDER
- LOBSTER
- VENISON
- PLAIN GREEK YOGURT
- KEFIR
- CHIA SEEDS
- HEMP SEEDS

# **CARBOHYDRATES**

- SLOW COOKED OATMEAL YOU CAN BUY GLUTEN FREE IF YOU ARE SENSITIVE TO GLUTEN
- LENTILS
- BEANS (KIDNEY, RED, BLACK, CANNELLONI)
- SWEET POTATOES
- WHITE POTATOES
- RED POTATOES

- QUINOA
- MILLET
- AMARANTH
- BUCKWHEAT
- SLOW COOKED BROWN RICE
- PUMPKIN
- EZEKIEL BREAD (MAY CONTAIN GLUTEN)
- HUMMUS (PREFERABLY HOMEMADE)

\*Most rices and grains come in flour form at the grocery store for baking Good flours to use for baking pancakes, muffins, waffles, and other desserts are: coconut flour, buckwheat flour, spelt flour, brown rice flour, and almond meal/flour.

# **FRUITS AND VEGGIES**

All are acceptable, but go for variety and lots of color.

# **GOOD FATS**

- FLAX OIL
- PECANS (ALL NUTS CONSUMED RAW AND UNSALTED)
- OLIVE OIL
- ALMONDS
- WALNUTS
- RAW/NATURAL PEANUT BUTTER

- RAW/NATURAL ALMOND BUTTER
- AVOCADO
- COCONUT OIL
- GRAPE SEED OIL
- OLIVES
- HUMMUS

# **CONDIMENTS**

All herbs and spices

- MUSTARD
- CHILI PEPPERS
- CHIVES
- CILANTRO
- DILL
- GINGER

- GARLIC
- LEMON VERBENA
- MINT
- ORANGE MINT
- OREGANO
- PARSLEY

- ROSEMARY
- SWEET BASIL
- TARRAGON
- THYME
- TURMERIC

The above lists of herbs are the ones I like using when I cook. They also have many healing properties and are considered FREE FOODS!

NOTE: If you love ketchup on everything, find ketchup that uses maple syrup, honey or Stevia, as opposed to high fructose corn syrup. Always use sparingly.

# **RANDOM FOODS**

- ALMOND MILK
- COCONUT MILK
- RICE MILK
- STEVIA FOR SWEETENER
- HONEY
- MAPLE SYRUP (100%)

- GROUND FLAX SEED
- TEAS (TRY TO CHOOSE MAINLY DECAFFEINATED)
- MUSHROOMS (FREE FOOD)
- 100% RAW COCOA POWDER
- UNSWEETENED COCONUT FLAKES

# **MULTIVITAMINS**

- MULTIVITAMINS
- FISH OIL (MUST BE USP CERTIFIED OR PHARMACEUTICAL GRADE QUALITY)

# **FLUIDS**

 DRINK ¾ OF A GALLON TO A GALLON OF WATER PER DAY

# **FOODS TO AVOID**

- DIET SODA
- CARBONATED DRINKS
- CREAMY BASED SALAD DRESSINGS
- DELI MEATS
- PROCESSED SOY PRODUCTS
- ALCOHOL

- CHEESY PRODUCTS
- FROZEN FOOD DINNERS
- CREAM IN COFFEE (USE ALMOND OR COCONUT MILK)
- ARTIFICIAL SWEETENERS

# **FOOD EXCHANGES**

NOTE: You can use this to exchange certain foods in the recipes that you may not love for foods that you do love. This will give you an idea of how much of what food you can exchange to stay in correct portions of fats, proteins, veggies, fruits, and carbs.

#### **CARBS:**

½ gluten free pita

1 tortilla size pizza crust recipe

1 slice Ezekiel bread (whole grain bread product) or 1 slice gluten

free whole grain bread

½ cup cooked oatmeal, all variety rice, amaranth, beans

 $\frac{1}{4}$  cup hummus (hummus will also be added as a fat)

#### **FATS:**

1 handful of raw unsalted nuts (approx. 1/8 cup)

1 tbsp. almond/peanut butter

1 tbsp. oil

½ avocado

1 tbsp. hummus

4 Edamame shells or 1/8 cup

#### **VEGGIES / FRUITS:**

I am considering them in raw uncooked form.

#### **PROTEINS:**

Approximately one deck of cards worth of meat

1 scoop of whey protein

½ cup of cottage cheese, kefir or Greek yogurt

3 egg whites or 2 whole eggs

NOTE: I would go sparingly on the sugars and milks, 2 tsp./day on sugars and 1/8- 1/4 cup of almond/coconut milk/day.


In addition, if the recipe is in the snack area, do not eat it for dinner or lunch, as those items tend to have more sugars and you will go over your limit for the day.

Recipes should stay within their categories.

#### **FREE FOODS:**

These can be eaten as often as you want:

- dijon mustard
- mushrooms
- salsa (homemade preferably)



# **Frequently Asked Questions**

#### **GETTING ACCEPTED IN THE PRIVATE FACEBOOK GROUP?**

If you have not been accepted in the private facebook group and it has been over 24 hours since your request, Please email our team at <a href="mailto:support@danettemay.com">support@danettemay.com</a>

Link to get accepted in the Private Facebook group:

#### First Steps for your Success!

- 1. Introduce yourself in the private group! The more invovled you are, the more successful you will feel. Say hi, where you're from, and your deep "why" that you made you sign up for the 30 Day NEW YOU Challenge!
- 2. Please take your Before picture and measurements. Trust me, You will be so glad you did when you see all the results at the end! Click here to turn in your starting measurements. http://danettemay.com/before-pics-submission/
- 3. Read All Your Emails! I will be emailing you 2-3x/week, helping you stay successful. Every Friday, you will receive your new meal plan, workout and meditation for the week. Check spam, junk or even promotional folders for these emails.
- 4. Here is the health disclaimers for this program: <a href="http://danettemay.com/health-disclaimers/">http://danettemay.com/health-disclaimers/</a>

#### WHAT PRODUCTS ARE USED AND RECOMMENDED?

\*You can switch out any meals that you want and use the exchange list to substitute foods that you do not like or cannot get easily. You do not have to buy any of these products listed below to be successful, but I personally use them to enhance recipes and make my life a whole lot easier.

Spring of Life Whey Protein Powder (Only ships in the US): Click Here

Biotrust Whey (ships outside the US): Click Here

Spring of Life Plant Based Protein Powder: Click Here

Spring of Life Greens Powder packed with 70 superfoods: Click Here

1 month free + 25% off your first order + free shipping

http://thrv.me/DanetteMay1m25p

OTHER SOURCES OF CLEAN PROTEIN: Vega, Vega One, Jay Robb, Nutiva, Bone Broth, Shakeology and Garden of Life. \*If you aren't using one of these approved brands and you aren't sure If it's a good/clean source you can post a picture of the ingredients (not the nutrition label info) and tag Chelsea May, Danette or use #mentor in that picture.

• Ingredients you want to avoid in products are: Wheat, Soy, Sugar, sugar substitutes/fillers such as; Maltodextrin, Sucralose, Aspartame, Splenda. If you're not sure about a product take a picture of the ingredients and tag a #mentor

Danette's blog and nutritional articles: Danette's Website: Danettemay.com

#### WHY DON'T I HAVE ANY EMAILS FROM DANETTE?

Make sure to check your Spam/Junk email folders.

Click below for white-listing instructions >> http://goo.gl/Y0vRKn

You can also star or mark Danette's emails as "important" (so you don't miss anything). If you are a Gmail user or any other web-based email user, "drag" any emails from "Danette May" into your Priority Inbox.

How to whitelist your emails: <a href="http://www.eatdrinkshrinkplan.com/email-whitelist.html">http://www.eatdrinkshrinkplan.com/email-whitelist.html</a>

If you are still having issues email Support@danettemay.com

#### WHO CAN I REACH OUT TO FOR TECHNICAL OR SUPPORT ISSUES?

Please email one of our Client Happiness Specialist at Support@danettemay.com

# WHO CAN I TAG OR REACH OUT TO FOR HELP WITHIN THIS GROUP?

There are a few veterans to this program, we call them Mentors. Feel free to tag them or use this symbol in your post: #mentor

# HOW DO I MAKE SURE MENTORS/SPECIALISTS SEE MY QUESTIONS?

If you tag a mentor and their name doesn't highlight put an @ symbol in front of their name and it should tag them so they are notified and directed to your post/question. You can also put #mentor in your post/comment to get your questions answered more quickly.

### What are the Rules to Be in the Private Facebook Group

- 1. No negativity! If you have a concern, please reach out to our support team at <a href="mailto:support@">support@</a>
  <a href="mailto:danettemay.com">danettemay.com</a>
  We are here to support one another, so if you need guidance, motivation etc we are here for you. Absolutely no slandering the program or anyone in the group or you will be removed from the group.
- 2. No marketing of any type to group or group members. Anyone who is perceived to be marketing for a product or business of any type will be removed from the group.
- 3. . Forming "side groups" or any additional Facebook groups with other members of this group is strictly off limits. Danette has your best interest at heart here and wants to be sure if you are in a group of people who are on her programs that you get direct support from Danette and her mentors. She feels it will cause misinformation that could slow or prevent you from reaching your goals.
  - Anyone who is found to have created their own separate group for 30 Day Challengers in this group will be asked to delete the group or leave this group.
- 4. Have fun and be open to receiving all of the love and support for the many changes your body, mind and spirit are about to enjoy!

# BELOW ARE THE TOP FAQ'S AND LINKS FULL OF INFORMATION FOR YOU:

ACV (Apple Cider Vinegar): What is the "mother" in ACV?

http://danettemay.com/apple-cider-vinegar-and-the-big-deal-about-the-mother/

Will ACV give me heartburn?

http://danettemay.com/2-acidic-foods-that-are-actually-good-for-heartburn/

#### What do we drink Dandelion tea?

http://danettemay.com/4-reasons-to-sip-dandelion-tea/

#### Why do we put Cayenne with our ACV?

http://danettemay.com/heat-up-your-health-and-weight-loss-with-cayenne-pepper

#### Why do we drink so much water and is it safe?

http://danettemay.com/how-much-water-should-you-really-drink-every-day/

#### What can I do if I'm bloated?

https://www.facebook.com/TheDanetteMay/videos/1371278342946777/

#### What exactly is "clean" eating?

http://danettemay.com/what-exactly-is-clean-eating/

#### Why don't we count calories in this lifestyle?

http://danettemay.com/forget-counting-calories-count-these-instead/

#### If I can't buy everything organic what are the best foods to get organic?

http://www.organic.org/articles/showarticle/article-214

#### Why are we to avoid Soy/Tofu?

http://danettemay.com/4-reasons-why-i-wont-touch-tofu/

#### Why can't we have carbonated drinks?

http://danettemay.com/avoid-this-common-drink/

#### What kinds of sweeteners can I use and what's the difference between sugars?

http://danettemay.com/honey-sugar-or-agave-heres-the-scoop-on-sweeteners/

#### What is the difference between Whole wheat and Sprouted wheat/grain bread?

http://danettemay.com/sprouted-grains-versus-whole-wheat/

#### What If I can't find Ezekiel/Sprouted grain bread or tortillas?

Make your own sandwich rounds: <a href="http://danettemay.com/sandwich-rounds/">http://danettemay.com/sandwich-rounds/</a>

Make your own tortillas: http://danettemay.com/tasty-trim-tortillas/

Make your own bread: <a href="http://danettemay.com/6-simple-steps-to-make-your-own-bread/">http://danettemay.com/6-simple-steps-to-make-your-own-bread/</a>

#### What do I do if I overindulge?

https://www.youtube.com/watch?v=WJGC7Wg8Fw4

#### What do you suggest if I'm traveling?

http://danettemay.com/tips-for-eating-healthy-while-on-vacation-what-not-to-do/http://danettemay.com/5-tips-for-making-smoothies-on-the-go/

Now that I've cleaned my system from the inside what products do you recommend for my skin? <a href="https://www.annmariegianni.com/danette">https://www.annmariegianni.com/danette</a>

#### Is this program safe if I am breastfeeding or pregnant?

-Always consult your doctor if you have concerns. If you are pregnant or breastfeeding, skip the detox and start on day 4 and repeat days 4-7 until the next week starts

#### Can men do this program?

- Yes men, can do this program with great success. Double 2 main meals/day. Keep all snacks the same.

#### Can I drink coffee and wine on this program?

- You can drink my superfood coffee starting on Day 4, but I recommend waiting until day 7. Here's the link: https://www.youtube.com/watch?v=1YC9hAhCfhM
- You can drink 1 glass of wine/week starting after Day 7

Why am I drinking dandelion tea and is it safe to drink after the 30 Day challenge? http://danettemay.com/4-reasons-to-sip-dandelion-tea/

Is Maca Powder/Cacao Powder and other "health foods" safe even if they have a warning label? http://navitasnaturals.com/prop65\_cacao.html

How do I order Danette's Shirts?

www.sunfrog.com/danettemay

# Follow Danette on her social platforms







downloaded from: Quizol PDF